


HEAVY DUTY DUAL BATTERY TRAY

Tray Fitting Instructions to suit Auxiliary battery for Toyota 80 Series Landcruiser

Models: 1HZD/1HDT/1HDFT TD Years: 1990–1998





P/No. HDBT102

IMPORTANT SAFETY INFORMATION

Please read this instruction thoroughly before fitting the tray. This product is recommend to be fitted by a workshop or qualified mechanical person.


WARNINGS

- Before installation, make sure that the vehicle is stationary and the wheels chocked.
- Be careful when laying wires, not to cause any electrical shorts or wire breakage.
- After installation ensure the bonnet can close without hitting the newly installed battery and battery tray.

SPECIFICATIONS

Max Battery Size (mm)	L304 x W174 x H225
Max Battery Weight	23Kg
Recommended batteries	Exide LCS 27–97 & Century N70TMF
Approximate fitting time	1 hour
Special tools	None required
Recommended Dual Battery System	Any Projecta system would be fine (P/n: IDC25, DBC100, DBC150, VSR100 or VSR200)
Tray Location	Engine Bay, Drivers side Front next to radiator support

KIT INCLUDES



Hardware


- 1 x M6 Bolt Counter Sunk
- 1 x M6 Nut
- 1 x Body washer
- 3 x M8 Bolt Long
- 1 x M8 Bolt Short for earth strap

FITTING INSTRUCTIONS

- 1. Make sure that the vehicle is stationary, the engine is switched off and cool. Disconnect the negative battery terminal from the main battery.
- 2. Locate the position of where the battery tray will be placed. Ensure the area is clear.



3. Fit the tray in position and hand tighten the 3 x M8 long bolts that secure the tray to the car. Use existing captive nuts on the vehicle.



4. Drill 6mm hole for the M6 bolts in the corner of the tray. Fit M6 bolt through the tray with the body washer and nut on the underside of the guard and tighten.



- 5. Tighten all the M8 bolts from the tray to the body of the vehicle.
- 6. Fit the Battery, J Bolts in the tray and fit the special top mount. You will need to remove the existing bolt from radiator support frame so the special top mount can be fitted. Use the supplied M8 long if required.



- 7. Ensure bonnet can close without hitting the newly installed battery and tray.
- 8. Reconnect the negative battery terminal to the main starter battery or install the desired Dual Battery System.

For assistance throughout the installation procedure please call our customer service representatives on 1800 113 443.

NOTES

NOTES

WARRANTY STATEMENT

APPLICABLE ONLY TO PRODUCT SOLD IN AUSTRALIA

Brown & Watson International Pty Ltd of 1500 Ferntree Gully Road, Knoxfield, Vic., telephone (03) 9730 6000, fax (03) 9730 6050, warrants that all products described in its current catalogue (save and except for all bulbs and lenses whether made of glass or some other substance) will under normal use and service be free of failures in material and workmanship for a period of one (1) year (unless this period has been extended as indicated elsewhere) from the date of the original purchase by the consumer as marked on the invoice. This warranty does not cover ordinary wear and tear, abuse, alteration of products or damage caused by the consumer.

To make a warranty claim the consumer must deliver the product at their cost to the original place of purchase or to any other place which may be nominated by either BWI or the retailer from where the product was bought in order that a warranty assessment may be performed. The consumer must also deliver the original invoice evidencing the date and place of purchase together with an explanation in writing as to the nature of the claim.

In the event that the claim is determined to be for a minor failure of the product then BWI reserves the right to repair or replace it at its discretion. In the event that a major failure is determined the consumer will be entitled to a replacement or a refund as well as compensation for any other reasonably foreseeable loss or damage.

This warranty is in addition to any other rights or remedies that the consumer may have under State or Federal legislation.

IMPORTANT NOTE

Our goods come with guarantees that cannot be excluded under the Australian Consumer Law. You are entitled to a replacement or refund for a major failure and compensation for any other reasonably foreseeable loss or damage. You are also entitled to have the goods repaired or replaced if the goods fail to be of acceptable quality and the failure does not amount to a major failure.

Distributed by

AUSTRALIA

Brown & Watson International Pty Ltd Knoxfield, Victoria 3180 Telephone (03) 9730 6000 Facsimile (03) 9730 6050 National Toll Free 1800 113 443

NEW ZEALAND

Narva New Zealand Ltd 22–24 Olive Road PO Box 12556 Penrose Auckland, New Zealand Telephone (09) 525 4575 Facsimile (09) 579 1192