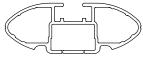


Rhino Rack 2500 Series - DK510 instruction

CROSSBAR IDENTIFICATION







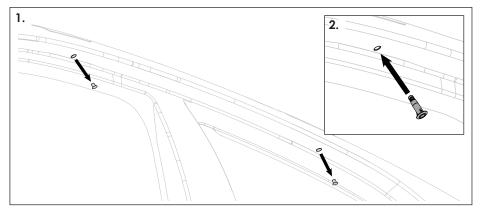
VA crossbar

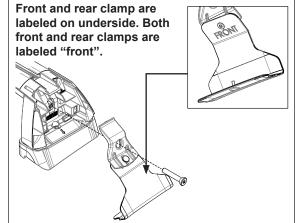
ALLOY crossbar

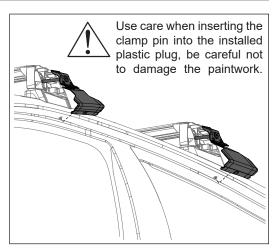
HD crossbar

				FF	RONT CRO	SSBAR			REAR CROSSBAR					
					S	ALLOY	HD				CED VA	ALLOY	HD	Carried States
Vehicle	Date	Crossbar	Front Right Pad/Clamp		Measuremen per		Measurement Distance (x)	OFFOM/	Rear Right Pad/Clamp	Rear Left Pad/Clamp	Measurement strip length per side		Measurement Distance (x)	Foot plate arrow direction
Toyota Corolla Gen 12 4dr Sedan	19 - on	1180mm	M951 SUB0822	M950 SUB0822	170mm	115mm	908mm/ 35 3/4"	OUT	M953 SUB0822	M952 SUB0822	154mm	99mm	876mm/	OUT
			Arrow FC	RWARD	17011111				Arrow FC	RWARD	10-111111	3311111	34 1/2"	331

- 1: Remove the plastic plugs from within door frames as shown. Store in a safe place.
- 2: Insert the locater pins from this kit (90467-06207 pin) in their place.









Rhino Rack 2500 Series - DK510 instruction

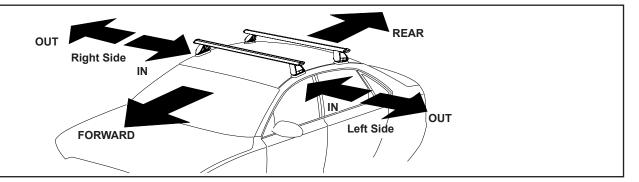
Measurement A: CENTRE of door jamb to CENTRE arrow of leg foot plate.

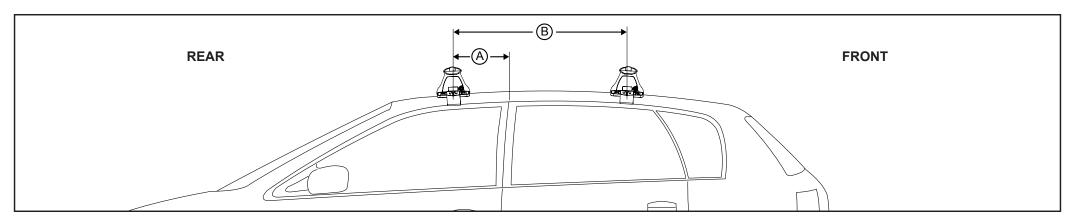
Measurement B: CENTRE of Front leg foot plate arrow to CENTRE of Rear leg foot plate arrow.

Carrying capacity: Roof rack is rated up to 75kg. Please refer to manufacturers handbook for your vehicles maximum roof load capacity. Always use the lower of the two figures.

If your vehicle is not listed on this fitting instruction please refer to your countries Rhino-Rack web site for the latest information.

Direction of Pad Arrow and Foot Plate Arrow





VEHICLE	Date	Measurement A	Measurement B	Load Rating up to (includes racks 5kg/ 11lbs)		
Toyota Corolla Gen 12 4dr Sedan	19 on	285mm / 11, 1/4"	695mm / 27 3/8"	69kg / 152lbs		